

Podartis specializes in the production of footwear, insoles, stockings, braces and materials for the prevention and treatment of the main walking pathologies such as hallux valgus, hammer toes, rheumatic foot, diabetic foot and post foot surgery.

The company's flagship product, the result of more than 30 years of research, is its cutting-edge solutions for the diabetic foot.

Every product made by the company is rigorously clinically tested to meet the highest quality standards in the sector and guarantee maximum protection and comfort.

Continuous product innovation has its source in a constant commitment to research, linked to medical-scientific comparisons and collaborations with some of the most authoritative international experts.

The patents that characterize Podartis products are direct evidence of the company's mission: to help people walk well to live better

12. WOMEN'S collection64. MAN'S collection





ANTIBACTERIAL GREEN TECH









PODARTIS VEGAN

More and more customers are demanding vegan footwear, whether for ethical reasons (use of "cruelty free" footwear, i.e., footwear that does not use materials of animal origin), or to obviate allergies to metals, or for simple desire to be in line with the green dynamics now ubiquitous in our society.

Here's full range of Vegan styles (17 on women's collection + 7 on men's collection):

- \cdot All Deambulo W's and M's styles (**Fly, Via, Deambulo**) Total of 6 styles.
- · All **Activity Next** colourways Total of 3 styles.
- · All Activity Zephyr Air White, Zephyr W pink, Zephyr W heaven sky, Zephyr M navy, Zephyr lime Total of 6 styles.
- · All **Activity Saturn** colourways Total of 4 styles.
- · PA20475 **Palladio** col. desert Total of 1 style.











PODARTIS GOES GREEN

The absolute need for a sustainable and conscious choice in the context of the materials used in the collection is more than ever a duty and a commitment in the face of sudden changes in the climate.

Here are the main steps in the field of sustainability in the collection:

- Most of our material supplier use during their production process, 100% green energy.
- · We use leathers from **LGW GOLD** certified tanneries.

LWG certification is a guarantee mark for companies operating in the leather world, (tanneries). It is a recognition that rewards companies in the sector that manage the environmental impact and sustainable economy from a system perspective.

This environmental audit protocol was developed by leather brands and

manufacturers, with input from NGOs such as WWF and Greenpeace. It is updated regularly to ensure it remains relevant and takes into account the needs and evolution of the sector.

- The covering of the insoles of the Asolo line has also been confirmed this year. All Asolo insoles are covered with a biocopatible nappa leather called "antibacterial green tech". This antibacterial microfiber is in fact made using a combination of derivatives of corn processing, with an impact of reducing emissions by 60% in the production phase. This material also has high characteristics of breathability, it is odorless, washable and completely recyclable.
- ·All 4 Fancy styles on this collection (2 leather ivory colourways + 2 bluette colourways) have upper mesh (on vamp and quarters) made with recycled polyester certified GLOBAL RECICLE STANDARD (GRS).









COLOUR CONCEPTS SS2024 COLLECTION

This season's colours reflect the rapid changes taking place in society and technology.

Faced with the rapid climate change underway, and with the economic and political crises, consumers they will balance their choices in an optimistic key following two fundamental trends:

• The search for energetic and innovative colours (to look to the future with sunny positivity).

(saturated colour range: azure, light red, fondant pink, cyber lime, honey gold)

• The rise of midtones and pastel neutrals that reflect the need for calm and balance. (pastel colour range: **mint green, pastel pink, heaven sky, beige, ivory**).





STYLE THEMES - Modula line



KYOTO

A fashion theme with fresh elegance that draws inspiration from the bamboo forests of the famous Japanese resort. Irregular laminated streaks develop on the leather like dense reeds that gently allow beams of shadow and light to shine through. The colours offered are **carbon gray** (Iron) and **silver**.



KOMODO

The most opulent style in the line. A particularly sophisticated and striking animalier theme that features the skin of the world's largest existing reptile. The result is a two-tone reptile motif with distinct sophistication and originality expressed in the two colours: **light gold** and **dark blue**. For discerning consumers who love reptile skins.



PERLE'

The more traditional theme of the Modula line also present in the Well Walk line: A hammered leather with a delicate pearl effect for a classic summer look suitable for all consumers. The proposed colours, very sunny and full of light, are **platinum** and **silver**.




STYLE THEMES - Sandy line



TAHITI

One of the main themes of summer 2024. The suggestion of reflections in the crystal-clear waters of the tropical seas of Polynesia finds rich expression here in a made-in-Italy patent leather with an extraordinary visual effect. Three colours are proposed: **mint green** (inspired by the tones of tropical waters), **silver** and **taupe**. A fashion theme for the most style-conscious consumers.



DESERT

What would happen if laminated leathers were exposed to the prohibitive conditions of the desert?

Here take shape in this theme an oxidation and solarization effect that borrows the strength of very intense colours while making them more delicate and intriguing at the same time. The proposed colours are three key tones of summer 2024: **azure, honey gold** and **light red**. A look with a strong impact for female consumers who love brighter tones.



EPOQUE

A delicate victorian floral motif in bas-relief enhanced by a delicate shimmering effect gives this theme a gracefully romantic flavor. The proposed colours are three shades from the SS24 summer pastel range: **pastel pink, mint green** and **dark blue**. For the more traditional consumers and lovers of delicate colours.





LEATHER

Soft tassels with a woven pattern distinguish this group with a distinctly casual vocation. A "leather" look suitable for all uses designed for consumers looking for a durable quality model. We offer 4 classic summer colours: **white, red, denim blue** and **lime**.



ODYSSEY

A bas-relief pattern on suede uppers evokes the representation of waves typical of ancient Greek art. The result is a pleasant casual look declined in three classic summer colours: **denim blue, red, beige**. An easy-to-impact theme for all consumers and all uses.



OCEAN

A tone-on-tone print on chamois repurposes the classic curvilinear geometries of sea waves fading on the shoreline. A basic look suitable for more conventional consumers, offered in two "timeless" colours: **beige** and **navy blue**.



STYLE THEMES - Asolo line



YATCHING

A fresh and dynamic "woven" look inspired by the classic iconic colours of "sailer" clothing (**blue&white** stripes, **red&white**). Proposed in the three colours red, blue and ice. For customers who love casual sportwear looks with a strong impact.



SABLE'


A "sandblasted" effect in which metallic clouds enliven the chamois colour bases, creating a valuable and refined look. Theme offered in the two fashion colours: **red** and **mint green**, with leather-covered wedges. For customers who love the most trendy colours.





CRAFT

A fashion look inspired by the weaves of palm or banana leaves typical of tropical countries gives rise to leathers with a three-dimensional effect enriched by satin-finished metallic foils. Theme proposed in two colours: **navy** and **light gold**. For customers who love sumptuous looks suitable for all activities outside the home.



CHARME

A python print with metallic effect gives the chamois a sophisticated and elegant look.

Satin leather lining of the wedges completes the theme's attitude for all out-of-home activities. For customers who love animal prints.











WOMEN'S COLLECTION

SPRING / SUMMER 2024

14.	MODULA line
18.	SANDY line
30.	SANDY AIR line
32.	ASOLO line
41.	WELL WALK line
44.	SUPER LIGHT line
46.	SNEAKERS CITY line
52.	ACTIVITY line
60.	DEAMBULO line

MODULA LINE







Features

The Modula line has always been one of the market's benchmarks for elegance and technicality.

Podartis **Seamless Technology** reduces the presence of seams on the inside of the product to reduce painful chafing and ensure maximum protection.

Width

Biomechanical outsole

FLEXIBLE

The biomechanical outsole protects the joints during the steps and ensures an even redistribution of pressure.

The Modula footbed is made of an EVA+PU compound that guarantees continuous cushioning of the step and effective protection over time. Moreover, it is well housed inside the sole hull thanks to the Velcro system that guarantees a high product quality.

The M width, combined with the products' self-modelling properties, make it ideal for rheumatic patients who are sensitive to the refined aesthetic taste of Modula products.

SEAMLESS TECHNOLOGY

FLEXPELL®

STYLE



OUTSOLE FOCUS

- · Biomechanical rocker / protects the joints
- · 20 Mm heel / correct posture



MODULA / POSITANO



POSITANO KOMODO DARK BLUE SR685001

SIZE RANGE: 35-41 / WIDTH: 10 OUTSOLE: Flexible 3D printed leather + nappa leather + stretch silk

MODULA / CAPRI



CAPRI DARK IRON SR685101

SIZE RANGE: 35-41 / WIDTH: 10 OUTSOLE: Flexible 3D printed leather + nappa leather + stretch silk

MODULA / EGADI



EGADI KYOTO BLACK SR685201

SIZE RANGE: 35-41 / WIDTH: 10 OUTSOLE: Flexible 3D printed leather + satin leather + stretch silk



POSITANO KOMODO LIGHT GOLD SR685005

SIZE RANGE: 35-41 / WIDTH: 10 OUTSOLE: Flexible 3D printed leather + satin leather + stretch silk



CAPRI KYOTO SILVER SR685108

SIZE RANGE: 35-41 / WIDTH: 10 OUTSOLE: Flexible 3D printed leather + satin leather + stretch silk



EGADI PERLE' WHITE SR685204

SIZE RANGE: 35-41 / WIDTH: 10 OUTSOLE: Flexible Satin leather + rasoflex

MODULA / VENICE



VENICE KOMODO DARK BLUE SR685301

SIZE RANGE: 35-41 / WIDTH: 10 OUTSOLE: Flexible 3D printed leather + nappa leather + rasoflex



VENICE KOMODO PERLE' GOLD SR685304

SIZE RANGE: 35-41 / WIDTH: 10 OUTSOLE: Flexible Satin tumbled leather + nappa satin + rasoflex



VENICE KYOTO SILVER SR685308

SIZE RANGE: 35-41 / WIDTH: 10 OUTSOLE: Flexible 3D printed leather + satin leather + stretch silk





SANDY LINE







Features

The Sandy line focuses on maximum functionality, adapting to each patient's foot.

Podartis **Seamless Technology** reduces the presence of visible seams on the inside of the product to avoid painful chafing and ensure maximum protection. All liners feature high-density materials for improved comfort and have Dermocompatible Lycra® in the foot contact layer.

Width

Biomechanical outsole

10,5

FLEXIBLE

The new Sandy Biomechanical outsole provides greater protection for the foot's joints during gait phases and guarantees a highperformance redistribution of pressure. The physiological 20mm heel ensures correct patient posture.

The high-density Eva + PU compound of the Sandy footbed ensures continuous cushioning of the step and effective protection especially for rheumatic patients. Dermocompatible microfibre cover.

The 10.5 width, combined with the self-modelling of the products, guarantees an excellent fit even for the most demanding feet.

SEAMLESS TECHNOLOGY

Fewer seams. Less pain.

FLEXPELL®

Self-moldable upper.



OUTSOLE FOCUS

- \cdot Biomechanical rocker / joints protection
- \cdot 20 Mm heel/correct posture



SANDY / ALIPES



ALIPES EPOQUE DARK BLU SR101630

SIZE RANGE: 35-42 / WIDTH: 10,5 OUTSOLE: Flexible Embossed satin suede + rasoflex



ALIPES EPOQUE MINT GREEN SR101637

SIZE RANGE: 35-42 / WIDTH: 10,5 OUTSOLE: Flexible Embossed satin suede + rasoflex



ALIPES EPOQUE PASTEL PINK SR101639

SIZE RANGE: 35-42 / WIDTH: 10,5 OUTSOLE: Flexible Embossed satin suede + rasoflex



ALIPES ODISSEY DENIM BLU SR102030

SIZE RANGE: 35-42 / WIDTH: 10,5 OUTSOLE: Flexible Embossed satin suede + stretch silk



ALIPES ODISSEY BEIGE SR102035

SIZE RANGE: 35-42 / WIDTH: 10,5 OUTSOLE: Flexible Embossed satin suede + stretch silk



ALIPES ODISSEY RED SR102039

SIZE RANGE: 35-42 / WIDTH: 10,5 OUTSOLE: Flexible Embossed satin suede + stretch silk





SANDY / ALISUN



ALISUN TAHITI BRONZE SR102105

SIZE RANGE: 35-42 / WIDTH: 10,5 OUTSOLE: Flexible Patent leather



ALISUN TAHITI MINT GREEN SR102107

SIZE RANGE: 35-42 / WIDTH: 10,5 OUTSOLE: Flexible Patent leather



ALISUN TAHITI SILVER SR102108

SIZE RANGE: 35-42 / WIDTH: 10,5 OUTSOLE: Flexible Patent leather



ALISUN DESERT AZURE SR102270

SIZE RANGE: 35-42 / WIDTH: 10,5 OUTSOLE: Flexible Satin leather



ALISUN DESERT HONEY GOLD SR102275

SIZE RANGE: 35-42 / WIDTH: 10,5 OUTSOLE: Flexible Satin leather



ALISUN DESERT LIGHT RED SR102279

SIZE RANGE: 35-42 / WIDTH: 10,5 OUTSOLE: Flexible Satin leather + rasoflex



SANDY / MELODY



MELODY LEATHER JEANS SR116610

SIZE RANGE: 35-42 / WIDTH 10,5 OUTSOLE: Flexible Soft calf leather



MELODY LEATHER RED SR116619

SIZE RANGE: 35-42 / WIDTH: 10,5 OUTSOLE: Flexible Soft calf leather



MELODY LEATHER WHITE SR116614

SIZE RANGE: 35-42 / WIDTH: 10,5 OUTSOLE: Flexible Soft calf leather



MELODY LEATHER LIME SR116617

SIZE RANGE: 35-42 / WIDTH: 10,5 OUTSOLE: Flexible Soft calf leather

SANDY / SUSAN



SUSAN LEATHER DENIM BLUE SR106300

SIZE RANGE: 35-42 / WIDTH: 10,5 OUTSOLE: Flexible Soft calf leather



SUSAN BAROQUE PASTEL PINK SR106339

SIZE RANGE: 35-42 / WIDTH: 10,5 OUTSOLE: Flexible Embossed satin suede + rasoflex

SANDY / KELLY



KELLY TAHITI SILVER SR117108

SIZE RANGE: 35-42 / WIDTH: 10,5 OUTSOLE: Flexible Patent leather



KELLY ODISSEY BEIGE SR117135

SIZE RANGE: 35-42 / WIDTH: 10,5 OUTSOLE: Flexible Embossed suede



KELLY LEATHER RED SR117109

SIZE RANGE: 35-42 / WIDTH: 10,5 OUTSOLE: Flexible Soft calf leather



OUTSOLE: Flexible
Printed suede

NEW





MAYA OCEAN BEIGE SR101935

SIZE RANGE: 35-42 / WIDTH: 10,5 OUTSOLE: Flexible Printed suede



MAYA PLAYA MULTICOLOUR SR101937

SIZE RANGE: 35-42 / WIDTH: 10,5 OUTSOLE: Flexible Multicolour printed leather



SANDY / ZEA



ZEA LEATHER NAVY BLU SR105100

SIZE RANGE: 35-42 / WIDTH 10,5 OUTSOLE: Flexible Soft calf leather + rasoflex



ZEA PLAYA MULTICOLOUR SR105137

SIZE RANGE: 35-42 / WIDTH: 10,5 OUTSOLE: Flexible Multicolour printed leather + rasoflex



ZEA LEATHER WHITE SR105104

SIZE RANGE: 35-42 / WIDTH 10,5 OUTSOLE: Flexible Soft calf leather + rasoflex



ZEA OCEAN BEIGE SR105135

SIZE RANGE: 35-42 / WIDTH: 10,5 OUTSOLE: Flexible Printed suede + rasoflex

SANDY / VALERY



VALERY SHINING BLU SR114850

SIZE RANGE: 35-42 / WIDTH 10,5 OUTSOLE: Flexible Suede leather + Flexpell®

SANDY / ANGEL



ANGEL TAHITI BRONZE SR116505

SIZE RANGE: 35-42 / WIDTH: 10,5 OUTSOLE: Flexible Patent leather + satin leather



ANGEL EPOQUE DARK BLUE SR116630

SIZE RANGE: 35-42 / WIDTH: 10,5 OUTSOLE: Flexible Embossed satin suede + nappa leather



ANGEL EPOQUE MINT GREEN SR116637

SIZE RANGE: 35-42 / WIDTH: 10,5 OUTSOLE: Flexible Embossed satin suede + satin leather

SANDY/AIDA



AIDA TAHITI SILVER SR102208

SIZE RANGE: 35-42 / WIDTH: 10,5
OUTSOLE: Flexible
Patent leather + satin leather + stretch silk



AIDA ODISSEY BEIGE SR102235

SIZE RANGE: 35-42 / WIDTH: 10,5 OUTSOLE: Flexible Embossed suede + satin leather + rasoflex

LINEA SANDY AIR







Features

New line dedicated to people who work all day on their feet (restaurants, dental surgeries, retail shops) and need a restful benefit to reduce the feeling of tired legs.

Width

Biomechanical outsole

10,5

FLEXIBLE



The new Sandy Biomechanical outsole provides greater protection for the foot's joints during gait phases and guarantees a highperformance redistribution of pressure.

The physiological 20mm heel ensures correct patient posture.

The high-density Eva + Pu compound of the Sandy footbed ensures continuous cushioning of the step and effective protection especially for rheumatic patients. Dermocompatible microfibre cover.

The 10.5 width, combined with the self-modelling of the products, guarantees an excellent fit even for the most demanding feet.

SEAMLESS TECHNOLOGY

FLEXPELL®

CLOSURE

SANDY AIR / PATRIZIA



PATRIZIA AIR II WHITE SR103913

SIZE RANGE: 35-42 / WIDTH: 10.5 OUTSOLF: Flexible Micro-perforated stretch + satin leather



PATRIZIA AIR II DARK BLUE SR103910

SIZE RANGE: 35-42 / WIDTH: 10.5 OUTSOLE: Flexible Micro-perforated stretch + satin leather

ASOLO LINE





Features

The Asolo Line is a technical and stylistic evolution of the Modula Line.

The new biomechanical Asolo sole with large non-slip sole, the refined materials and the XL width make it ideal for the most demanding customers.

Width

Biomechanical outsole

11 SEMIRIGID

le

The sole is dual density to ensure cushioning and grip while walking. Semi-rigid at 40% to reduce joint stress and facilitate the biomechanics of walking, while the 25 mm heel allows for better posture.

The technical principles of self-moldable and seamless lining make it ideal for the most sensitive feet and for accommodating even major deformities.

The Asolo footbed is made of PU+EVA to ensure effective cushioning and comfort over time.



OUTSOLE FOCUS

- · Shock-absorbing areas / high resistance
- · 25 Mm heel / better posture



ASOLO / ROMINA



ROMINA YATCHING BLUE SR632000

SIZE RANGE: 34-42 / WIDTH: 11 OUTSOLE: Semirigid

Woven embossed leather + stretch silk



ROMINA YATCHING ICE SR632004

SIZE RANGE: 34-42 / WIDTH: 11 OUTSOLE: Semirigid

Woven embossed leather + stretch silk



ROMINA YATCHING RED SR632009

SIZE RANGE: 34-42 / WIDTH: 11 OUTSOLE: Semirigid Woven embossed leather + stretch silk



ROMINA WOVEN SUNFLOWER SR632005

SIZE RANGE: 34-42 / WIDTH: 11 OUTSOLE: Semirigid Woven embossed leather + stretch silk



ROMINA WOVEN NAVY SR631007

SIZE RANGE: 34-42 / WIDTH: 11
OUTSOLE: Semirigid
Woven embossed leather + stretch silk

ASOLO / CLOE



CLOE CHARME NAVY SR632130

SIZE RANGE: 34-42 / WIDTH: 11 OUTSOLE: Semirigid Phyton satin leather



CLOE VICTORIAN BLACK SR632131

SIZE RANGE: 34-42 / WIDTH: 11 OUTSOLE: Semirigid Printed suede



CLOE DROPS ICE SR632134

SIZE RANGE: 34-42 / WIDTH: 11 OUTSOLE: Semirigid 3D printed leather

ASOLO / CIPRO



CIPRO CRAFT LIGHT GOLD SR630935

SIZE RANGE: 34-42 / WIDTH: 11 OUTSOLE: Semirigid

Woven embossed leather + satin leather + stretch silk

ASOLO / MONICA



MONICA WOVEN SUNFLOWER SR632205

SIZE RANGE: 34-42 / WIDTH: 11 OUTSOLE: Semirigid Woven embossed leather



MONICA WOVEN NAVY SR632230

SIZE RANGE: 34-42 / WIDTH: 11 OUTSOLE: Semirigid Woven embossed leather




MONICA SABLE' MINT GREEN SR632237

SIZE RANGE: 34-42 / WIDTH: 11 OUTSOLE: Semirigid Satin leather



MONICA SABLE' RED SR632239

SIZE RANGE: 34-42 / WIDTH: 11 OUTSOLE: Semirigid Satin leather





ASOLO / SELENA



SELENA CRAFT NAVY BLUE SR631730

SIZE RANGE: 34-42/WIDTH: 11 OUTSOLE: Semirigid Woven embossed leather

ASOLO / YASMINE



YASMINE CHARME NAVY BLUE SR631830

SIZE RANGE: 34-42 / WIDTH: 11 OUTSOLE: Semirigid Phyton satin leather



YASMINE CHARME SILVER SR631834

SIZE RANGE: 34-42 / WIDTH: 11 OUTSOLE: Semirigid Phyton satin leather



SELENA CRAFT LIGHT GOLD SR631735

SIZE RANGE: 34-42 / WIDTH: 11 OUTSOLE: Semirigid Woven embossed leather



YASMINE CHARME ROSE SR631839

SIZE RANGE: 34-42 / WIDTH: 11 OUTSOLE: Semirigid Phyton satin leather



YASMINE VICTORIAN BLACK SR631831

SIZE RANGE: 34-42 / WIDTH: 11 OUTSOLE: Semirigid Printed suede





WELLWALK LINE



NATURAL STEP TIMING





1. Contact

20% of total foot strike time

2. Support

55% of total foot strike time

3. Propulsion

25% of total foot strike time

Features

The Well Walk Podartis line is designed for all people with foot or joint pain, giving stability at every step, **reducing stress on ankles and knees**.

Unique and original, biomechanically and clinically tested in the best Italian and international laboratories and clinics

Biomechanical outsole

12-13,5 | **SEMIRIGID**



The Timing Rocker® Podartis sole in micro workable with 20mm heel is semi-rigid to 70% and reduces the energy demand for the step, ensuring a smooth transition between the moment of contact and propulsion.

Ideal for dynamic people who love to experience the urban context. Also ideal for diabetic or rheumatic patients at risk 2.

Seamless Podartis Technology reduces the presence of visible seams inside of the product to avoid painful chafing and ensure maximum protection.

All inner liners feature high density materials for a better comfort.

The choice of WIDTH 11-12 allows to accommodate even the feet with important deformities.

OUTSOLE FOCUS

- · Timing rocker® / 70% semirigid outsole
- · Vibram tread / high abrasion resistance



WELLWALK / CRISTAL



CRISTAL PERLE' PLATINUM SR609135

SIZE RANGE: 35-41 / WIDTH: 13,5 OUTSOLE: Semirigid Satin tumbled leather + nappa satin + stretch

WELLWALK / MIYA



MIYA PERLE' SILVER SR608138

SIZE RANGE: 35-41 / WIDTH: 13,5 OUTSOLE: Semirigid Satin tumbled leather + nappa satin + stretch

WELLWALK / MERCURY



MERCURY PERLE' SILVER SR605238

SIZE RANGE: 35-41 / WIDTH: 12 OUTSOLE: Semirigid Satin tumbled leather + nappa satin + stretch



MERCURY BEIGE SR603085

SIZE RANGE: 35-41 / WIDTH: 12 OUTSOLE: Semirigid Nubuck

SUPER LIGHT LINE







Features

Extremely light sole, with stabilizing insert in composite fiber.

Innovative design combined with the most classic of biomechanical constructions.

12

Biomechanical outsole

SEMIRIGID



The Timing Rocker® Podartis sole in micro workable with 20mm heel is semi-rigid to 70% and reduces the energy demand for the step, ensuring a smooth transition between the moment of contact and propulsion.

Ideal for dynamic people who love to experience the urban context. Also ideal for diabetic or rheumatic patients at risk 2.

Seamless Podartis Technology reduces the presence of visible seams inside of the product to avoid painful chafing and ensure maximum protection.

All inner liners feature high density materials for a better comfort.

The choice of WIDTH 11-12 allows to accommodate even the feet with important deformities.

OUTSOLE FOCUS

- · Timing rocker / biomechanical outsole with micro
- \cdot Support structure / 330 km / m^{3} density
- · Heel / pod50 density 240kg / m³ shore a 50





SUPER LIGHT / MERCURY



MERCURY EVO CRAFT NAVY BLUE SR605130

SIZE RANGE: 35-41 / WIDTH: 12

OUTSOLE: Semirigid

Woven embossed leather + satin leather + stretch silk



MERCURY EVO PERLE' PLATINUM SR605138

SIZE RANGE: 35-41 / WIDTH: 12 OUTSOLE: Semirigid

Satin tumbled leather + nappa satin + stretch

SNEAKER CITY LINE





Features

From the need to introduce a "City Chic" style, in line with the trends of the moment, Podartis has developed the Activity City line.

The Sneakers style associated with the Timing Rocker® sole for a physiological and natural step has made it one of the best seller lines of the last seasons

Biomechanical outsole

10 FLEXIBLE11 SEMIRIGID

The new SOFTY sole made of made in Italy EVA foam, is a biomechanical outsole with extreme comfort, designed to reduce joint stress and rebalance pressure peaks.

The compound technology is designed to ensure lightness, softness and elasticity but also abrasion and tear resistance, and good grip on dry and wet surfaces.



Fewer seams. Less pain.

CLOSURE

Easy "one-hand" fitting with Zip closure.



OUTSOLE FOCUS

- \cdot 60% Semirigid / superlight bi-density polyurethane
- \cdot 70% Semirigid / microporous eva



SNEAKER CITY / SHARON



SHARON LEATHER BLUE SR400100

SIZE RANGE: 36-42 / WIDTH: 10 OUTSOLE: Flexible Satin soft nappa leather



SHARON LEATHER ICE SR400108

SIZE RANGE: 36-42 / WIDTH: 10 OUTSOLE: Flexible Satin soft nappa leather



SNEAKER CITY / SIENNA



SIENNA WHITE DENIM SR400230

SIZE RANGE: 36-42 / WIDTH: 10 OUTSOLE: Flexible Calf leather + suede + textile stretch



SIENNA BEIGE YELLOW SR400237

SIZE RANGE: 36-42 / WIDTH: 10 OUTSOLE: Flexible Calf leather + suede + textile stretch







SNEAKER CITY / TRACY



TRACY ZIP WHITE SR400304


SIZE RANGE: 36-42 / WIDTH: 10 OUTSOLE: Flexible Calf leather



TRACY ZIP BEIGE SR400305

SIZE RANGE: 36-42 / WIDTH: 10 OUTSOLE: Flexible Calf leather

SNEAKER CITY / SHELLY



SHELLY VELCRO OYSTER GREY SR713497

SIZE RANGE: 35-41 / WIDTH: 11 OUTSOLE: Semirigid Satin leather + nylon



SHELLY LACE OYSTER GREY SR713498

SIZE RANGE: 35-41 / WIDTH: 11 OUTSOLE: Semirigid Satin leather + nylon

ACTIVITY LINE



Features

Podartis has been promoting movement and adapted physical activity for a decade.

Clinical studies have shown that Activity shoes significantly improve gait and posture parameters.

Biomechanical outsole

11-12 SEMIRIGID



OUTSOLE FOCUS

OUTSOLE

made of highly abrasion-resistant rubber.

> COVER total 360° to ensure longer life.

MIDSOLE high density EVA.



ACTIVITY / GINGER



GINGER LACE SUMMER GREEN PA201337

SIZE RANGE: 35-42 / WIDTH: 11 OUTSOLE: Semirigid Suede + stretch airmesh



GINGER VELCRO HEAVEN SKY PA201430

SIZE RANGE: 35-42 / WIDTH: 11 OUTSOLE: Semirigid Suede + stretch airmesh



GINGER VELCRO SUMMER GREEN PA201437

SIZE RANGE: 35-42 / WIDTH: 11 OUTSOLE: Semirigid Suede + stretch airmesh



ACTIVITY / FANCY



FANCY EVO VELCRO LEATHER IVORY PA201304

SIZE RANGE: 35-42 / WIDTH: 12 OUTSOLE: Semirigid Calf leather + satin stretch mesh



FANCY EVO VELCRO BLUETTE PA201335

SIZE RANGE: 35-42 / WIDTH: 12 OUTSOLE: Semirigid Calf leather + satin stretch mesh



FANCY EVO RED PA20139

SIZE RANGE: 35-42 / WIDTH: 12 OUTSOLE: Semirigid Suede + air mesh



FANCY EVO LEATHER IVORY PA201334

SIZE RANGE: 35-42 / WIDTH: 12 OUTSOLE: Semirigid Calf leather + satin stretch mesh



FANCY EVO BLUETTE PA201330

SIZE RANGE: 35-42 / WIDTH: 12 OUTSOLE: Semirigid Calf leather + satin stretch mesh



FANCY EVO BLACK PA20151

SIZE RANGE: 35-42 / WIDTH: 12 OUTSOLE: Semirigid Suede + air mesh

ACTIVITY / ZEPHYR



ZEPHYR W HEAVEN SKY PA20981

SIZE RANGE: 35-42 / WIDTH: 12 OUTSOLE: Semirigid Nylon mesh + tecnofilm



ZEPHYR W AIR WHITE PA20983

SIZE RANGE: 35-42 / WIDTH: 12 OUTSOLE: Semirigid Nylon mesh + tecnofilm



ZEPHYR W PINK PA20982

SIZE RANGE: 35-42 / WIDTH: 12 OUTSOLE: Semirigid Nylon mesh + tecnofilm



ZEPHYR W LEATHER WHITE PA20985

SIZE RANGE: 35-42 / WIDTH: 12 OUTSOLE: Semirigid Nylon mesh + tecnofilm



ACTIVITY / **NEXT**



NEXT SILVER PA20378

SIZE RANGE: 35-42 / WIDTH: 12 OUTSOLE: Semirigid Mesh + tecnofilm



NEXT EVO DARK BLACK PA20381

SIZE RANGE: 35-47 UNISEX / WIDTH: 12 OUTSOLE: Semirigid Mesh + tecnofilm

ACTIVITY / PALLADIO



PALLADIO BEIGE PA20475

SIZE RANGE: 36-48 UNISEX / WIDTH: 12 OUTSOLE: Semirigid Vegan nubuck + airmesh

ACTIVITY / FREEDOM



FREEDOM WR GREY PA34508

SIZE RANGE: 35-47 UNISEX / WIDTH: 12 OUTSOLE: Semirigid Water resistant suede + waterproof nylon



ACTIVITY KNITTED / SATURN



SATURN BEIGE PA381371

SIZE RANGE: 35-42 / WIDTH: 11 OUTSOLE: Semirigid Knitted textile



SATURN BLU PA381380

SIZE RANGE: 35-47 UNISEX / WIDTH: 11 OUTSOLE: Semirigid
Knitted textile



SATURN PLUM PA381377

SIZE RANGE: 35-42 / WIDTH: 11 OUTSOLE: Semirigid Knitted textile



SATURN CARBON PA381371

SIZE RANGE: 35-47 UNISEX / WIDTH: 11 OUTSOLE: Semirigid Knitted textile



DEAMBULO LINE



Features

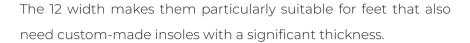
Classic line, elegant and light, best seller in shops, appreciated for its extreme comfort.

The sole is biomechanical to reduce joint stress and rebalance pressure peaks.

Biomechanical outsole

12 F

FLEXIBLE



The Flexpell has a sandwich structure with a waterproof outer layer, a self-modelling intermediate layer with open cells that guarantees microcirculation of air and an inner layer in dermocompatible Lycra.

All models are self-modelling and the linings are made with seamless technology to contain slight deformities and grippy fingers.

 Ideal for rheumatic and diabetic patients in risk class 1.



OUTSOLE FOCUS

- · Flexible timing rocker® / anti-slip pads
- \cdot Tread / high abrasion resistance polyurethane



DEAMBULO / VIA



VIA LEATHER NAVY BLUE SA24470

SIZE RANGE: 35-41 / WIDTH: 12 OUTSOLE: Flexible Vegan nappa + stretch textile



VIA LEATHER LIGHT BEIGE SA24478

SIZE RANGE: 35-41 / WIDTH: 12 OUTSOLE: Flexible Vegan nappa + stretch textile



VIA LEATHER ROSE BRONZE SA24479

SIZE RANGE: 35-41 / WIDTH: 12 OUTSOLE: Flexible Vegan nappa + stretch textile

DEAMBULO / FLY



FLY ROSE BRONZE SA572

SIZE RANGE: 35-41 / WIDTH: 12 OUTSOLE: Flexible Vegan nappa + stretch airmesh



FLY LIGHT SKY SA577

SIZE RANGE: 35-41 / WIDTH: 12 OUTSOLE: Flexible Vegan nappa + stretch airmesh



MEN'S COLLECTION

SPRING SUMMER 2024









MEN'S COLLECTION

SPRING / SUMMER 2024

66. CLASSIC line
70. CASUAL line
74. ACTIVITY line
78. DEAMBULO line

CLASSIC LINE







Features

The Classic Line for Men has always been one of Podartis' cornerstones to offer an elegant product for the business man combining technicality and functionality of the products.

In particular, iconic products such as Giotto, available in three sizes from stock and Botero, available in five different sizes, are in great demand also in the spring/summer season with colour variants in line with current trends

Biomechanical outsole

11,5 11-12

SEMIRIGID FLEXIBLE



The Timing Rocker® Podartis micro-machinable sole is 70% semirigid and reduces the energy demand for stepping, ensuring a smooth transition between the moment of contact and propulsion.

Ideal for Junior - Senior people over 55, with limited joint mobility and progressive bone decalcification. Particularly recommended for diabetic or rheumatic patients in risk grade 2. To increase the performance of effectiveness and protection, it is completed by the use of treads among the best performing in terms of abrasion resistance and cushioning developed in **collaboration with Vibram**.

Podartis **Seamless Technology** reduces the presence of visible seams on the inside of the product to avoid painful chafing and ensure maximum protection. All inner linings feature high-density materials for improved comfort.

The choice of socks allows to accommodate even feet with major deformities, responding fully to all degrees of risk provided by the International **Diabetic and Rheumatic** Triage.

OUTSOLE FOCUS

- · Timing rocker / biomechanical outsole with micro
- · Support structure / 330 km / m³ density
- · Heel / pod50 density 240kg / m³ shore a 50



- · Shock-absorbing heel
- · Vibram tread
- High abrasion resistance

CLASSIC / BOTERO



BOTERO 11 FORATO SAND SD374062

SIZE RANGE: 39-47 / WIDTH: 11,5 OUTSOLE: Semirigid Soft nubuck leather + microperforated nubuck



BOTERO 11 FORATO DARK BLUE SD374063

SIZE RANGE: 39-47 / WIDTH: 11,5 OUTSOLE: Semirigid Soft nubuck leather + microperforated nubuck



BOTERO 12 FORATO BLACK SR30891

SIZE RANGE: 39-48 / WIDTH: 12 OUTSOLE: Flexible Soft nubuck leather + microperforated nubuck



CLASSIC / MICHELANGELO





MICHELANGELO BLACK SR104011

SIZE RANGE: 40-46 / WIDTH: 11 OUTSOLE: Flexible Leather

CLASSIC / RAFFAELLO



RAFFAELLO BROWN SR108122

SIZE RANGE: 40-46 / WIDTH: 11 OUTSOLE: Flexible Leather

CASUAL LINE







Features

Podartis shoes for diabetes prevention are designed according to international guidelines.

For 30 years we have been researching innovative and technologically advanced solutions to improve the protection that therapeutic footwear must offer to a diabetic patient in risk grade 2 and, even more so, in risk grade 3.

Biomechanical outsole

11-12-14 **SEMIRIGID**



The Podartis therapeutic shoe is made with **Seamless Technology** that reduces the presence of visible seams inside the product to avoid chafing and ensure maximum protection.

The new patented DCS Diab sole is the result of technological innovation: ideal for better control of excess pronation and supination and greater support even in cases of **overWIDTH** (tested up to 140 kg), it consists of a composite fibre support element (DCS), a high-density Eva midsole and a rubber tread with high abrasion resistance and stabilising, anti-collapse lugs.

The lining is made of dermocompatible Drypod with an abrasion resistance of over 100,000 cycles.

All products in the Diab line feature the Easy Fitting fastening system with Velcro straps to better stabilise the foot inside the shoe.



OUTSOLE FOCUS

- · Composite fibers DCS
- · Tested up to 140 kg
- · Midsole / superlight EVA
- · Rubber tread
- · High resistance



CASUAL / DARWIN



DARWIN VELCRO ARMY GREEN SR320443

SIZE RANGE: 39-47 / WIDTH: 12 OUTSOLE: Semirigid Suede + stretch air mesh

CLASSIC / TURNER



TURNER NAVY BLUE PA381170

SIZE RANGE: 39-47 / WIDTH: 12 OUTSOLE: Semirigid Calf leather + textile

CLASSIC / TAYLOR



TAYLOR WHITE PA381274

SIZE RANGE: 39-47 / WIDTH: 11 OUTSOLE: Semirigid Calf leather



DARWIN DCS ZIP BLACK SR320571

SIZE RANGE: 39-46 / WIDTH: 14 OUTSOLE: Semirigid Soft leather + nylon eco mesh



TURNER TAUPE PA381175

SIZE RANGE: 39-47 / WIDTH: 12 OUTSOLE: Semirigid Calf suede + textile



ACTIVITY LINE



Features

For over eight years Podartis has been promoting movement and adapted physical activity. Clinical studies have shown that Activity shoes significantly improve walking and posture parameters.

Width

Biomechanical outsole

11-12 SEMIRIGID



OUTSOLE FOCUS

OUTSOLE

made of highly abrasion-resistant





ACTIVITY / ZEPHYR



ZEPHYR M NAVY PA20980

SIZE RANGE: 39-47 / WIDTH: 12 OUTSOLE: Semirigid Nylon mesh + tecnofilm



ZEPHYR M AIR WHITE PA20984

SIZE RANGE: 39-47 / WIDTH: 12 OUTSOLE: Semirigid Nylon mesh + tecnofilm



ZEPHYR M LIME PA20989

SIZE RANGE: 39-47 / WIDTH: 12 OUTSOLE: Semirigid Nylon mesh + tecnofilm

ACTIVITY / HERO



HERO EVO CARBON PA300831

SIZE RANGE: 39-47 / WIDTH: 12 OUTSOLE: Semirigid Suede + stretch airmesh



HERO EVO GREY PA30068

SIZE RANGE: 39-47 / WIDTH: 12 OUTSOLE: Semirigid Suede + nylon

ACTIVITY / PALLADIO



PALLADIO BEIGE PA20475

SIZE RANGE: 36-48 UNISEX / WIDTH: 12 OUTSOLE: Semirigid Vegan nubuck+airmesh

ACTIVITY / FREEDOM

9-9) 365

FREEDOM WR GREY PA34508

SIZE RANGE: 35-47 UNISEX / WIDTH: 12 OUTSOLE: Semirigid Water resistant suede + waterproof nylon

ACTIVITY / NEXT EVO



NEXT EVO DARK BLACK PA20381

SIZE RANGE: 35-47 UNISEX / WIDTH: 12 OUTSOLE: Semirigid Vegan nubuck + airmesh

ACTIVITY KNITTED / SATURN



SATURN BLU PA381380


SIZE RANGE: 35-47 UNISEX / WIDTH: 11 OUTSOLE: Semirigid
Knitted textile



SATURN CARBON PA381371

SIZE RANGE: 35-47 UNISEX / WIDTH: 11 OUTSOLE: Semirigid Knitted textile

DEAMBULO LINE



Features

Classic line, elegant and light, best seller in shops, appreciated for its extreme comfort.

The sole is biomechanical to reduce joint stress and rebalance pressure peaks.

Deambulo line is ideal for rheumatic and diabetic patients in risk class 1.

Width Biomechanical outsole FLEXIBLE

The 12 width makes them particularly suitable for feet that also need custom-made insoles with a significant thickness.

The Flexpell has a sandwich structure with a waterproof outer layer, a self-modelling intermediate layer with open cells that guarantees microcirculation of air and an inner layer in dermocompatible Lycra.

All models are self-modelling and the linings are made with seamless technology to contain slight deformities and grippy fingers.

OUTSOLE FOCUS

- $\cdot \, \mathsf{Flexible} \, \mathsf{timing} \, \mathsf{rocker}^{\scriptscriptstyle{(\!0\!)}} / \, \mathsf{anti}\mathsf{-slip} \, \mathsf{pads}$
- · Tread / high abrasion resistance polyurethane





DEAMBULO L DK BLU SA203

SIZE RANGE: 39-47 / WIDTH: 12 OUTSOLE: Flexible Vegan nubuck + stretch textile



DEAMBULO L BLACK SA200

SIZE RANGE: 39-47 / WIDTH: 12 OUTSOLE: Flexible Setaflex + nylon



ALIPES EPOOUE DARK BLU SR101630 SIZE RANGE: 35-42



MINT GREEN SR101637 SIZE RANGE: 35-42



ALIPES EPOOUE PASTEL PINK SR101639 SIZE RANGE: 35-42



ALIPES ODYSSEY **DENIM BLU** SR102030 SIZE RANGE: 35-42



ALIPES ODYSSEY BEIGE SR102035 SIZE RANGE: 35-42



ALIPES ODYSSEY RED SR102039 SIZE RANGE: 35-42



ALISUN TAHITI BRONZE SR102105 SIZE RANGE: 35-42



ALISUN TAHITI MINT GREEN SR102107 SIZE RANGE: 35-42



ALISUN TAHITI SILVER SR102108 SIZE RANGE: 35-42

MELODY LEATHER

RED

SR116619

SIZE RANGE: 35-42



ALISUN DESERT AZURE SR102270 SIZE RANGE: 35-42



ALISUN DESERT **HONEY GOLD** SR102275 SIZE RANGE: 35-42



ALISUN DESERT LIGHT RED SR102279 SIZE RANGE: 35-42



MELODY LEATHER **JEANS** SR116610 SIZE RANGE: 35-42



MELODY LEATHER WHITE SR116614 SIZE RANGE: 35-42



MELODY LEATHER LIME SR116617 SIZE RANGE: 35-42



SUSAN LEATHER DENIM BLUE SR106300 SIZE RANGE: 35-42



SUSAN BAROQUE PASTEL PINK SR106339 SIZE RANGE: 35-42



KELLY TAHITI SILVER SR117108 SIZE RANGE: 35-42



KELLY LEATHER RED SR117109 SIZE RANGE: 35-42



KELLY OCEAN NAVY BLU SR117130 SIZE RANGE: 35-42



KELLY ODYSSEY BEIGE SR117135 SIZE RANGE: 35-42



MAYA OCEAN BEIGE SR101935 SIZE RANGE: 35-42



MAYA PLAYA MULTICOLOUR SR101937 SIZE RANGE: 35-42



NAVY BLU SR105100 SIZE RANGE: 35-42



ZEA LEATHER WHITE SR105104 SIZE RANGE: 35-42



ZEA OCEAN BEIGE SR105135 SIZE RANGE: 35-42



ZEA PLAYA **MULTICOLOUR** SR105137 SIZE RANGE: 35-42



VALERY SHINING BLU SR114850 SIZE RANGE: 35-42



ANGEL TAHITI BRONZE SR116505 SIZE RANGE: 35-42



DARK BLUE SR116630 SIZE RANGE: 35-42



MINT GREEN SR116637 SIZE RANGE: 35-42



AIDA TAHITI SILVER SR102208 SIZE RANGE: 35-42



BEIGE SR102235 SIZE RANGE: 35-42



PATRIZIA AIR II WHITE SR103913 SIZE RANGE: 35-42



EGADI KYOTO BLACK SR685201 SIZE RANGE: 35-41



ROMINA YATCHING BLUE SR632000 SIZE RANGE: 34-42



CLOE DROPS ICE SR632134 SIZE RANGE: 34-42



SELENA CRAFT LIGHT GOLD SR631735 SIZE RANGE: 34-42



PATRIZIA AIR II DARK BLUE SR103910 SIZE RANGE: 35-42



EGADI PERLE'
WHITE
SR685204
SIZE RANGE: 35-41



ROMINA YATCHING ICE SR632004 SIZE RANGE: 34-42



CIPRO CRAFT LIGHT GOLD SR630935 SIZE RANGE: 34-42



YASMINE CHARME NAVY BLUE SR631830 SIZE RANGE: 34-42



VENICE KOMODO DARK BLUE SR685301 SIZE RANGE: 35-41



ROMINA YATCHING RED SR632009 SIZE RANGE: 34-42



MONICA WOVEN SUNFLOWER SR632205 SIZE RANGE: 34-42



YASMINE CHARME SILVER SR631834 SIZE RANGE: 34-42



POSITANO KOMODO DARK BLUE SR685001 SIZE RANGE: 35-41



VENICE KOMODO PERLE' GOLD SR685304 SIZE RANGE: 35-41



ROMINA WOVEN
SUNFLOWER
SR632005



MONICA WOVEN NAVY SR632230 SIZE RANGE: 34-42



YASMINE CHARME ROSE SR631839 SIZE RANGE: 34-42



POSITANO KOMODO LIGHT GOLD SR685005 SIZE RANGE: 35-41



VENICE KYOTO SILVER SR685308 SIZE RANGE: 35-41



ROMINA WOVEN NAVY SR631007 SIZE RANGE: 34-42



MONICA SABLE'
MINT GREEN
SR632237
SIZE RANGE: 34-42



YASMINE VICTORIAN BLACK SR631831 SIZE RANGE: 34-42



CAPRI DARK IRON SR685101 SIZE RANGE: 35-41



CAPRI KYOTO SILVER SR685108 SIZE RANGE: 35-41



CLOE CHARME NAVY SR632130 SIZE RANGE: 34-42



MONICA SABLE' RED SR632239 SIZE RANGE: 34-42



CLOE VICTORIAN BLACK SR632131 SIZE RANGE: 34-42



SELENA CRAFT NAVY BLUE SR631730 SIZE RANGE: 34-42



CRISTAL PERLE' PLATINUM SR609135 SIZE RANGE: 35-41



SHARON LEATHER BLUE SR400100 SIZE RANGE: 36-42



SHELLY VELCRO OYSTER GREY SR713497



GINGER LACE SUMMER GREEN PA201337



FANCY EVO RED PA20139 SIZE RANGE: 35-42



MIYA PERLE' **SILVER** SR608138 SIZE RANGE: 35-41



SHARON LEATHER ICE SR400108



SHELLY LACE OYSTER GREY SR713498 SIZE RANGE: 35-41



GINGER VELCRO SUMMER GREEN PA201437 SIZE RANGE: 35-42



FANCY EVO BLACK PA20151 SIZE RANGE: 35-42



MERCURY PERLE' SILVER SR605238 SIZE RANGE: 35-41



SIENNA WHITE DENIM SR400230 SIZE RANGE: 36-42

GINGER VELCRO

HEAVEN SKY

PA201430

SIZE RANGE: 35-42

ZEPHYR W

HEAVEN SKY

PA20981

SIZE RANGE: 35-42



MERCURY BEIGE SR603085 SIZE RANGE: 35-41



SIENNA BEIGE YELLOW SR400237 SIZE RANGE: 36-42

FANCY EVO VELCRO

LEATHER IVORY

PA201304

SIZE RANGE: 35-42

ZEPHYR W

PINK

PA20982

SIZE RANGE: 35-42



TRACY ZIP WHITE SR400304 SIZE RANGE: 36-42



MERCURY EVO CRAFT **NAVY BLUE** SR605130 SIZE RANGE: 35-41



TRACY ZIP BEIGE SR400305 SIZE RANGE: 36-42



MERCURY EVO PERLE' **PLATINUM** SR605138 SIZE RANGE: 35-41



FANCY EVO FANCY EVO LEATHER IVORY PA201334 SIZE RANGE: 35-42



ZEPHYR W AIR WHITE PA20985 SIZE RANGE: 35-42



VELCRO BLUETTE PA201335



ZEPHYR W LEATHER WHITE PA20985 SIZE RANGE: 35-42



FANCY EVO BLUETTE PA201330 SIZE RANGE: 35-42



NEXT SILVER PA20378 SIZE RANGE: 35-42



NEXT EVO DARK BLACK PA20381 SIZE RANGE: 35-47 unisex



VIA LEATHER NAVY BLUE SA24470 SIZE RANGE: 35-41



PALLADIO BEIGE PA20475 SIZE RANGE: 36-48 unisex



VIA LEATHER LIGHT BEIGE SA24478 SIZE RANGE: 35-41



FREEDOM WR GREY PA34508 SIZE RANGE: 35-47 unisex



VIA LEATHER ROSE BRONZE SA24479 SIZE RANGE: 35-41



SATURN BEIGE PA381371 SIZE RANGE: 35-42



FLY ROSE BRONZE SA572 SIZE RANGE: 35-41



SATURN PLUM PA381377 SIZE RANGE: 35-42



FLY LIGHT SKY SA577 SIZE RANGE: 35-41



SATURN BLU PA381380 SIZE RANGE: 35-47 unisex



SATURN CARBON PA381371 SIZE RANGE: 35-47 unisex





SAND SD374062 SIZE RANGE: 39-47



DARWIN VELCRO ARMY GREEN SR320443 SIZE RANGE: 39-47



ZEPHYR M NAVY PA20980 SIZE RANGE: 39-47



FREEDOM WR GREY PA34508 SIZE RANGE: 35-47 unisex



BOTERO 11 FORATO
DARK BLUE
SD374063
SIZE RANGE: 39-47



DARWIN DCS ZIP BLACK SR320571 SIZE RANGE: 39-46



ZEPHYR M AIR WHITE PA20984 SIZE RANGE: 39-47



NEXT EVO DARK BLACK PA20381 SIZE RANGE: 35-47 unisex



BOTERO 12 FORATO BLACK SR30891 SIZE RANGE: 39-48



TURNER
NAVY BLUE
PA381170

IZE RANGE: 39-4



ZEPHYR M LIME PA20989 SIZE RANGE: 39-47



SATURN
BLU
PA381380
SIZE RANGE: 35-47 unisex



MICHELANGELO BLACK SR104011 SIZE RANGE: 40-46



TURNER
TAUPE
PA381175
SIZE BANGE: 39-2



HERO EVO CARBON PA300831 SIZE RANGE: 39-47



SATURN CARBON PA381371 SIZE RANGE: 35-47 unisex



RAFFAELLO BROWN SR108122 SIZE RANGE: 40-46



TAYLOR WHITE PA381274



HERO EVO GREY PA30068 SIZE RANGE: 39-47



PALLADIO BEIGE PA20475 SIZE RANGE: 36-48 unisex



DEAMBULO L DARK BLU SA203 SIZE RANGE: 39-47



DEAMBULO L BLACK SA200 SIZE RANGE: 39-47







